SATO701 Slab w/ Pan and Bird Door



Model Numbers:

• SATO701

Features/Benefits:

- 1200 x 800mm blow-molded slab
 - Lightweight and sturdy design facilitates easy and fast latrine floor construction
- Meets UNHCR procurement requirements
- For direct pit application
- Self-closing trap door design allows for a small amount of water to create a seal between waste and human environment
 - o Minimizes odor and harmful gases door remains in closed position unless in use or when flushing
 - Prevents insects from entering and escaping pits preventing spread of diseases
 - Water saving
 - Water seal depth: up to 7mm
- Integrated plastic counterweight for areas where other counterweight materials (e.g. cement or rubber) are not easily accessible
- Closed aperture ensures sense of safety, especially for children
- Includes hardware for mounting pan to slab
- Includes iron pegs (x4) to secure slab to the ground

Description:

SATO701: An all-in-one latrine flooring solution. Includes slab, pan and door for direct pit setup

Technical specifications:

Dimensions:

SATO701: 1200 x 800 x 231mm (excl. pegs)

Material:

Slab: High-Density Polyethylene Pan and Trap Door: Polypropylene

Pegs: Iron

Hardware: Stainless Steel

Suggested Flush Volume: 500 mL

Weight (approx.):

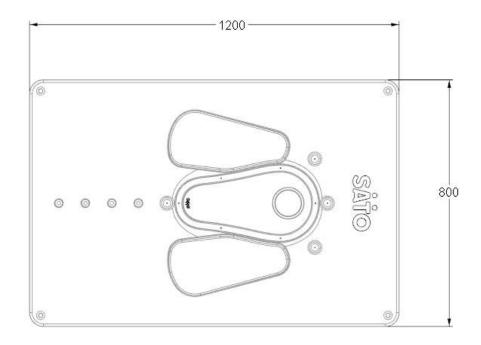
Slab: 11kg Pan: 397g Door: 137g

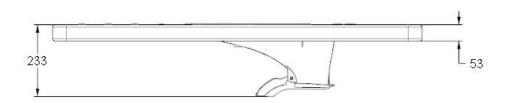
Pegs (x4): 113g each

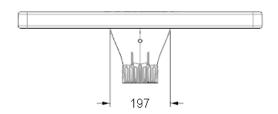
Total: 12kg

SATO701 Slab w/ Pan and Bird Door









(Iron pegs not shown on views)