## **Model Numbers:**

• SATO200

### Features/Benefits:

- Comfortable western-style sitting toilet
  - Especially great for the elderly, people with disabilities or pregnant users
  - Durable material that is chemical resistant and vandalism resistant
  - Smooth surfaces for easy cleaning
- Does not include trap door
  - $\circ$   $\;$  Must be paired with a sealing system for user safety
  - Compatible with SATO315 (offset pit) and SATO325 (twin pit) connection and sealing systems
- Integrated flange secures stool into cement or tiled floors can build up floor material onto flange and directly to stool walls for a cleaner look
  - Mounting holes allow stool to be nailed/screwed down onto other flooring materials (wood, plastic slab, etc.)
- Height and top profile of stool optimized for comfort for all ages and gender

## **Description:**


**SATO200:** SATO performance in a comfortable, western-style stool toilet. To be used with a sealing system.

#### **Technical Specifications:**

**Dimensions:** SATO200: 548 x 460 x 305mm Pan Interior: 370 x 205 x 254mm Weight (Approx.): Stool: 1.8kg

Material: Stool: Polypropylene

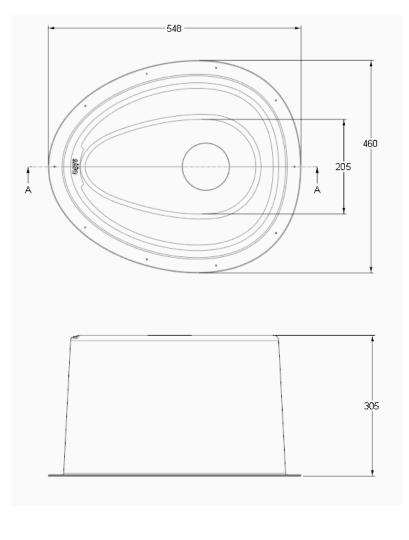
Suggested Flush Volume: 500 mL

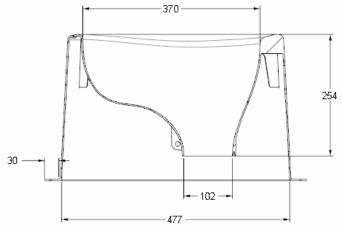




# SATO200 STOOL







SECTION: A A